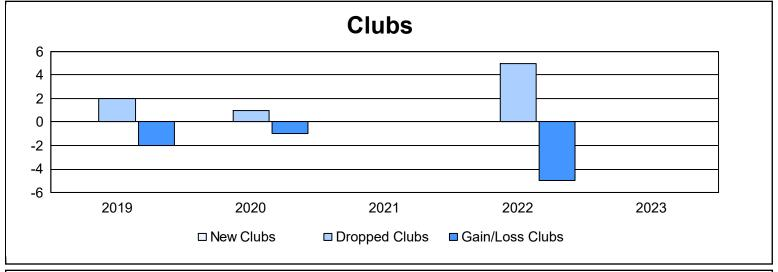
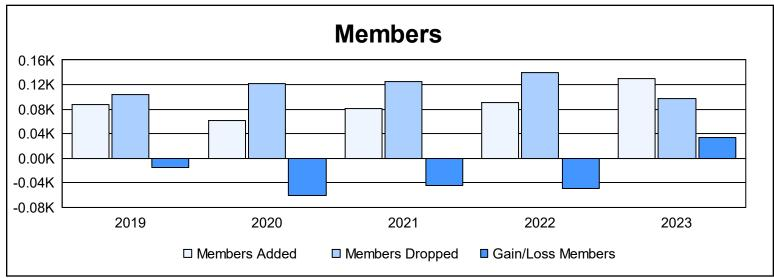
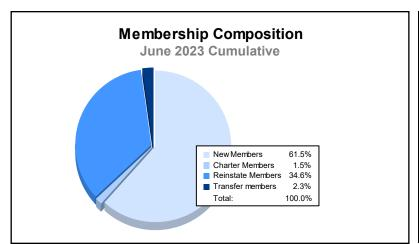
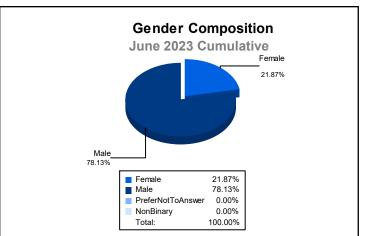
District 15 As of June 2023 Cumulative

Year	New Clubs	Dropped Clubs	Gain/ Loss Clubs	New Members	Charter Members	Reinstate Members	Transfer Members	Total Member Added	Total Members Dropped	Gain/ Loss Members
2018-2019	0	2	-2	83	0	3	2	88	103	-15
2019-2020	0	1	-1	57	0	1	3	61	121	-60
2020-2021	0	0	0	64	0	11	6	81	125	-44
2021-2022	0	5	-5	72	0	13	5	90	139	-49
2022-2023	0	0	0	80	2	45	3	130	97	33
Average	0	2	-2	71	0	15	4	90	117	-27









MBR0065 Page 2 of 2 5/10/2024 0:27:40PM